

GOVERNMENT OF KARNATAKA

DEPARTMENT OF HEALTH & FAMILY WELFARE

COVID-19

MEDIA BULLETIN

DATE: 17-05-2023

The first case of Corona Virus infection, which has caused a pandemic resulting in catastrophic health implications and human miseries throughout the globe, was detected in state on 08.03.2020. It was a case of international traveler returning to Bengaluru Urban.

A robust surveillance system with elaborate contingency plan is in place for limiting the spread of the disease.

In the fight against COVID-19 pandemic an effective intervention in the form of COVID vaccination has been implemented in Karnataka since January 16th 2021 as per Government of India operational guidelines.

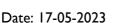
The state is addressing the ongoing challenge of COVID 19 through the 5 pillars of Management i.e., "Test-Track-Treat-Vaccinate and Adherence to COVID Appropriate Behaviour".

1	Today's Discharges	59
2	Total Discharges	4047312
3	Today's Tests Conducted	11414
4	Total Tests Conducted	70798131
5	Today's Positives	43
6	Total Active Cases	268
7	Deaths Reported Today	0
8	Total Covid Deaths	40311
9	Total Positive Cases	4087933
10	Positivity Rate for the day	0.38%
11	Weekly Total Positivity Rate [#]	1.42%
12	Case Fatality Rate (CFR) for the day	0.00%
13	Weekly Case Fatality Rate [#]	0.00%

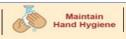
From 11-05-2023 to 17-05-2023

		СИМИ	LATIVE					
SI. No	Intl Airport	No of Intl flights	No of passengers	Passenger tested	Result Recived	Positive Reports	Positive (May -2023)	Positive since 2020
1	Bengaluru	28	5640	115	134	0	9	3668
2	Managaluru	5	692	15	0	0	0	678

	Particulars	Cumulative
Α	Total Passengers screened at Air ports	2935242
В	Total Passengers tested at Airports	85372









COVID-19 Vaccination coverage report as on 17.05.2023 (3:30 PM) Source: CoWIN Portal district wise report							
	Day 851 (till 3:30 PM)	Cumulative (16.01.2021 to 17.05.2023)					
Achievement of HCW 1st dose	0	766654					
Achievement of HCW 2nd dose	0	767122					
Achievement of HCW Precaution Dose	0	545259					
Achievement of FLW 1st dose	0	946409					
Achievement of FLW 2nd dose	0	949625					
Achievement of FLW Precaution Dose	0	610748					
Achievement of 12-14 years 1st dose	1	2325336					
Achievement of 12-14 years 2nd dose	0	2150876					
Achievement of 15-17 years 1st dose	1	2816437					
Achievement of 15-17 years 2nd dose	0	2719848					
Achievement of 18-44 years 1st dose	3	29396804					
Achievement of 18-44 years 2nd dose	1	29576412					
Achievement of 44-59yrs 1st dose	0	11601260					
Achievement of 44-59yrs 2nd dose	0	11776644					
Achievement of above 60 years 1st dose	0	7321569					
Achievement of above 60 years 2nd dose	0	7450863					
Achievement of 18+ years Precaution Dose	0	6716685					
Achievement of 60+ years Precaution Dose	0	3711336					
Achievement of > 45 years 1st dose	0	18922829					
Achievement of > 45 years 2nd dose	0	19227507					
Total 1st dose administered	5	55174469					
Total 2nd dose administered	1	55391390					
Total Precaution Doses administered	0	11584028					
Total Achievement	6	122149887					
Severe AEFIs	0	2					
Serious AEFIs	0	23					

LABORATORY DATA

Test done details -16-05-2023							
Date	Rapid Antigen Detection Test	RT PCR & Other methods	Total Test				
Today	4921	6493	11414				
Cumulative Total (For 2023 till today)	441572	626011	1067583				
Cumulative Total (For 2022)	3165442	9977684	13143126				
Cumulative Total (For year 2021)	6954678	35436679	42391357				
Cumulative Total (for year 2020)	3726803	10469262	14196065				
Cumulative Total (Tilldate)	14288495	56509636	70798131				
en e							

	Genome Sequencing COVID -19 Variants identified till date.										
SI.	VoC/VoI		2021- Dec- 021	Jan-202	2- Dec-2022	Jan-Mar-2023		Apr-23		Grand Total	
No.	VOC/VOI	VOC reported	% contribution								
1	Alpha	156	3.50%	-	-					156	0.78%
2	Beta	8	0.20%	-	-					8	0.03%
3	Delta & its Sublineages	4027	90.70%	599	4.02%					4626	23.09%
4	Others (ETA/kappa/ pango)	184	4.10%	961	6.45%	115	26.86%	32	11.30%	1292	6.45%
5	Omicron of Which	66	1.50%	13319	89.50%	313	73.13%	251	88.69%	13949	69.63%
5a	BA 1.1.529	62	93.90.%	1809	13.58%	2	0.63%			1873	13.42%
5b	BA1	4	6.10%	132	0.99%					136	0.97%
5c	BA2	-		9904	74.53%	16	5.11%			9920	71.11%
5d	BA3	-	-	19	0.14%		0.00%	2	0.79%	21	0.15%
5e	BA4	-	-	102	0.76%	0	0.00%			102	0.73%
5F	BA5	-	-	1132	8.49%		0.00%			1132	8.11%
	(i) XBB			221	1.65%	295	94.24%	158	99.20%	765	5.48%
	Total	4441		14879		428		283		20031	

^{*}Data received from SSU.



Date: 17-05-2023







Programmatic Updates

Mental Health Counselling Data (held on 16.05.2023)

No of patients counselled	Cumulative No of patients counselled
0	2808459

1	Karnataka has operationalised State Control Room & District Control Room for real time monitoring, address COWIN portal issues, AEFI queries and media scanning.
02	"Corona Watch" Mobile AP-P- can be downloaded from https://covid19.karnataka.gov. in In this app you can see
	the spots visited by Positive Patients up to 14 days Prior to testing Positive. Also, it shows the nearest First
	Respondent Hospitals and Helpline numbers.
03	During the COVID-19 lockdown period, for assisting public on fever, cold, cough & respiratory Problems
	a unique helpline Number 14410 called "Apthamitra" has been started by Government of Karnataka. 210 lines
	have been reserved for receiving calls of COVID-19.
04	To know the Result of the Covid test using SRF ID, please followthe link-
	https://www.covidwar.karnataka.gov.in/service1

Appeal to Public: Any individual who has been in personal contact with COVID-19 infected person must remain in Home Isolation irrespective of having any symptoms or not. Also, should self-notify if symptomatic to nearest Government Hospital or free call "Aptamitra" Helpline 14410. Follow COVID appropriate behavior such as maintain personal hygiene, wear mask covering both nose and mouth, use tissue paper/handkerchief while coughing or sneezing, frequently wash hands with soap and water or use hand sanitizer, maintain social distance and avoid attending mass social gatherings etc.,

All the Guidelines and Advisories are available at State Health and Family Welfare Department Website:

https://karunadu.karnataka.gov.in/hfw/kannada/Pages/covid-19.aspx

Govt. of Karnataka Official COVID-19 Information Website:

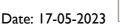
http://covid19.karnataka.gov.in

Date: 17-05-2023

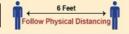
COVID-19 Vaccination Program Information:

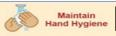
Cumulative till 17.05.2023, 3:30 PM (Source: District wise coverage in CoWIN Portal) Achievement of 12-14 Achievement of 15-17 Achievement of 18-44 Achievement of 45+ years ment Health Care Worker Achievement Front Line Worker **Total Achievement** District Total Doses 1st Dose 1st Dose 2nd Dose 2nd Dose 1st Dose 2nd Dose 2nd Dose **BBMP** 382052 373683 Belagavi Mysore Bellary Tumkur Kalaburgi Vijayapura Dakshina Kannada Dharwad Hassan Bagalkot Mandya Raichur Bangalore Urban Chitradurga Shimoga Bidar Davanagere Kolar Haveri Koppal Uttar Kannada Udupi Chikkaballapur Yadgir Bangalore Rural Ramanagara Chikamagalur Gadag Chamarajanagar Kodagu 2325336 2150876 Total

District wise COVID-19 vaccination coverage







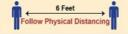





	Districtwise Abstract of COVID-19								
SI. No	District Name	Today's Positives	Total Positives	Today's Discharges	Total Discharges	Total Active Cases	Today's Reported Covid Deaths	Total Covid Deaths	Death due to Non-Covid reasons
1	Bagalakote	1	41320	0	40946	5	0	369	0
2	Ballari	3	117800	0	115997	8	0	1793	2
3	Belagavi	0	101943	0	100935	0	0	1006	2
4	Bengaluru Rural	7	80808	1	79881	13	0	914	0
5	Bengaluru urban	12	1886522	33	1869373	149	0	16999	1
6	Bidar	0	30117	0	29693	0	0	420	4
7	Chamarajanagara	0	44473	0	43934	0	0	528	11
8	Chikkaballapura	0	56261	0	55797	1	0	462	1
9	Chikkamagaluru	0	58292	0	57884	1	0	407	0
10	Chitradurga	0	46716	0	46474	0	0	242	0
11	Dakshina Kannada	0	137319	2	135449	5	0	1855	10
12	Davanagere	0	58507	0	57878	0	0	629	0
13	Dharwada	0	86533	0	85112	1	0	1413	7
14	Gadag	1	30727	1	30386	2	0	339	0
15	Hassana	1	146018	0	144702	5	0	1309	2
16	Haveri	0	27304	0	26628	0	0	676	0
17	Kalaburagi	0	78015	2	77116	4	0	895	0
18	Kodagu	0	50929	0	50574	0	0	354	1
19	Kolara	0	64387	0	63720	0	0	667	0
20	Koppala	0	41621	0	41076	0	0	545	0
21	Mandya	0	102527	0	101815	0	0	712	0
22	Mysuru	3	234500	3	231914	10	0	2576	0
23	Raichuru	1	46485	1	46113	2	0	370	0
24	Ramanagara	0	31352	0	31003	0	0	349	0
25	Shivamogga	13	86161	12	84959	51	0	1150	1
26	Tumakuru	0	160983	0	159757	1	0	1225	0
27	Udupi	1	96508	1	95954	4	0	550	0
28	Uttara Kannada	0	72310	3	71485	5	0	820	0
26	Vijayanagar	0	148	0	147	1	0	0	0
30	Vijayapura	0	41283	0	40760	0	0	523	0
31	Yadagiri	0	30028	0	29817	0	0	211	0
32	Others*	0	36	0	33	0	0	3	0
	Total	43	4087933	59	4047312	268	0	40311	42











Annexure - I

Today's Discharges						
Sl.No	District Name	Total	Patient Number*			
1	Bagalakote	0	0			
2	Ballari	0	0			
3	Belagavi	0	0			
4	Bengaluru Rural	1	4144336			
5	Bengaluru Urban	33	4143990 4144268 4144323 4144324 4144325 4144326 4144332 4144338 4144340 4144346 4144350 4144353 4144359 4144365 4144367 4144329 4144339 4144343 4144344 4144354 4144356 4144362 4144363 4144366 4144369 4144374 4144383 4144507 4144447 4144451 4144456 4143972 4144174			
6	Bidar	0	0			
7	Chamarajanagara	0	0			
8	Chikkaballapura	0	0			
9	Chikkamagaluru	0	0			
10	Chitradurga	0	0			
11	DakshinaKannada	2	4144322 4144349			
12	Davanagere	0	0			
13	Dharwada	0	0			
14	Gadag	1	4144407			
15	Hassana	0	0			
16	Haveri	0	0			
17	Kalaburagi	2	4144348 4144352			
18	Kodagu	1	4144393			
19	Kolara	0	0			
20	Koppala	0	0			
21	Mandya	0	0			
22	Mysuru	3	4144335 4144357 4144358			
23	Raichuru	0	0			
24	Ramanagara	0	0			
25	Shivamogga	12	4144394 4144397 4144398 4144401 4144403 4144404 4144405 4144408 4144410 4144411 4144412 4144414			
26	Tumakuru	0	0			
27	Udupi	1	4144281			
28	Uttara Kannada	3	4144461 4144533 4144534			
29	Vijayanagar	0	0			
30	Vijayapura	0	0			
31	Yadagiri	0	0			
	Total	59				

^{*} Patient numbers are State P Code

Annexure - 2

Date: 17-05-2023

No COVID-19 Death reported today.







